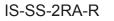


IS-SS-2RA-R

Stainless Steel Flush Mount Door Station with Standard & Emergency Call Buttons

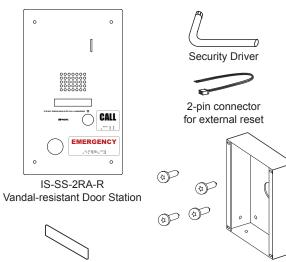
-INSTRUCTIONS-

The IS-SS-2RA-R is a stainless steel flush mount door station with standard and emergency call buttons. The unit is equipped with ADA compliant lettering and Braille signage for both the standard and emergency buttons. A call status indicator is included to meet ADA rescue assistance requirements. The IS-SS-2RA-R must be programmed as an audio door station and can connect to any control unit in the IS system (IS-CCU, IS-SCU, or IS-RCU).





PACKAGE CONTENTS:



Blank name placard Semi-flush backbox & tamper-resistant screws

NAMES & FUNCTIONS:

- 1. Microphone
- 2. Speaker
- 3. Name Placard
- 4. Call status indicator
- 5. Signage with Braille
- 6. Call button
- 7. Emergency button

FEATURES:

•

- Audio communication with calling area
- Two call buttons: Standard and Emergency
 - ADA compliant lettering and Braille signage
- LED call status indicator
- Red mushroom button for emergency call
- Two programmable relay outputs for activation of external systems/devices
- Name placard
- Stainless steel faceplate with tamper resistant screws

INSTALLATION:

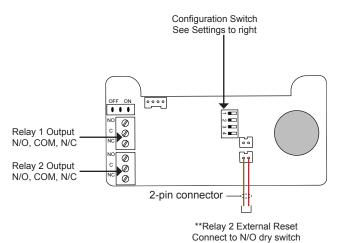
- For flush mounting, cut a hole in the wall and use supplied back box. Box dimensions are: 11-1/16" H x 5-7/8" W x 1-3/4" D
- For surface mounting, use the SBX-ISDVFRA surface mount box. This box can mount to a standard 1-gang box or to any flat surface.



N

ω 4

RELAY BOARD WIRING AND SETTINGS:



Default Configuration when shipped

Relay 1 triggers on normal call, emergency call, and communication. Relay 1 remains on during communication. Relay 2 triggers on emergency call and remains on during communication.

| → ² | Trigger Source | RY1 Triggered? | RY1 Remains ON During Talking? | RY2 Triggered? | RY2 Remains ON During Talking? | RY2 Requires Reset? |
|----------------|----------------|----------------|-----------------------------------|----------------|-----------------------------------|------------------------|
| | Normal Call | YES | YES | NO | N/A | N/A |
| ω ω 4 | Emergency Call | YES | YES | YES | YES | NO |
| | Talking | YES | YES | NO | N/A | N/A |
| | Door Release | NO | N/A | NO | N/A | N/A |

Optional Configuration

Relay 1 triggers on normal call, emergency call, and communication. Relay 1 remains on during communication. Relay 2 triggers on an emergency call and remains on during communication. Relay 2 requires reset.

| ►Ÿ | Trigger Source | RY1 Triggered? | RY1 Remains ON During Talking? | RY2 Triggered? | RY2 Remains ON During Talking? | RY2 Requires Reset? |
|----|----------------|----------------|-----------------------------------|----------------|-----------------------------------|------------------------|
| | Normal Call | YES | YES | NO | N/A | N/A |
| | Emergency Call | YES | YES | YES | YES | YES** |
| | Talking | YES | YES | NO | N/A | N/A |
| | Door Release | NO | N/A | NO | N/A | N/A |

Contact Technical Support if additional switch configurations are required.

SPECIFICATIONS:

| Terminations: | RJ45 jack for audio Screw terminals for door release and relay outputs |
|----------------------------------|--|
| Relay rating: Operating Temp: | 24V AC/DC 500mA on Door station, 24V AC/DC 1.0A on relay board 14° \sim 140°F / -10° \sim 60°C |
| Wiring Distance: Dimensions: | 980' with Cat-5e/6 cable 11-3/4" H x 7" W |
| w/SBX-ISDVFRA: | 11-11/16" H x 7-1/16" W x 2-13/16" D (top), 1-13/16" D (bottom) |

------FCC WARNING: This device complies with Part 15 of the FCC rules. Operation is subject to the following two conditions: (1) This device may not cause harmful interference. (2) This device must accept any interference that may cause undesired operation. For proper regulatory compliance, the drain wire should be disconnected at the power supply end of the cable. Changes or modifications not expressly approved by the party responsible for . compliance could void the user's authority to operate the equipment. **TOLL FREE TECHNICAL SUPPORT:**

Aiphone Corporation 1700 130th AVE NE * Bellevue, WA 98005 Ph: (800) 692-0200 * Fax: (425) 455-0071 tech@aiphone.com

(800) 692-0200 E-MAIL: tech@aiphone.com

Pg. 2 IS-SS-2RA-R Instr. 0413JD