AIPHONE



Large 7" Screen with

Providing a slim, low-profile design, the JP Series offers elegant styling and easy to use functionality.



User-friendly touchscreen navigation



Wide-angle door camera allows greater viewing of a visitor



Expandable-station capacity up to 4 doors and 8 inside stations



Integrate-analog CCTV cameras or other security type devices for full functionality



Superior Image Quality



Actual size



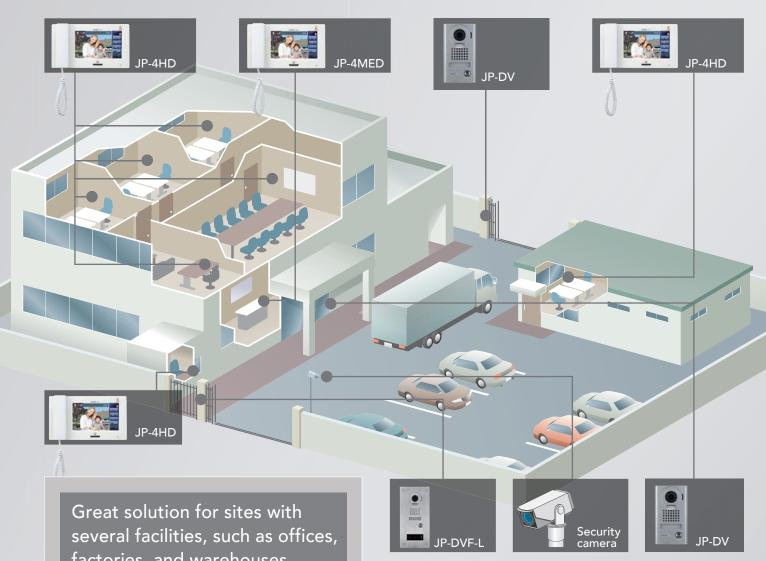
JP Series



Perfect system for small offices and as well as small to large home and

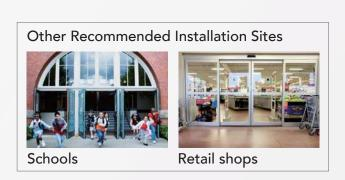
The JP Series of intercoms provide high quality functions for a diverse

Example: Commercial Campus



factories, and warehouses

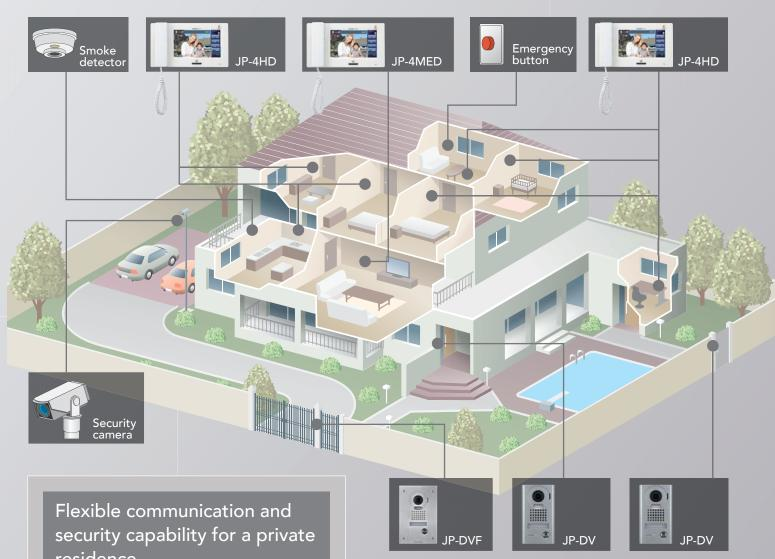
The JP Series is the optimal intercom system for communication between areas at different locations on the same grounds. The also provides internal communication between different office buildings, main-gate security, CCTV surveillance rooms, and other locations.



other commercial sites, resi dential locations

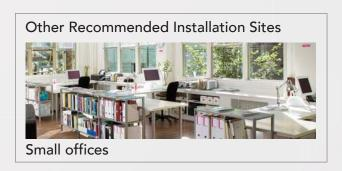
range of commercial applications, residential styles, and various applications.

Example: Residential Dwelling



residence

The JP Series also provides internal communication and monitoring between all other stations with a push of a button. Greater security integrating a separate security camera, smoke detector or other prevention devices.



Large 7-inch screen displaying Sh



Focus on a particular area for more detail

Using the touchscreen, zoom in on visitor faces and other specific areas.

[Wide view]



[Zoom view]



Using the PanTilt function, view details such as ID badges or labels.



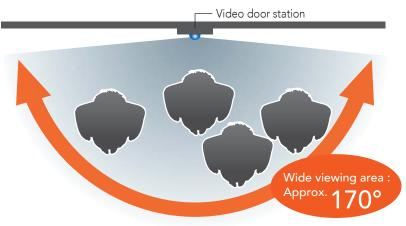
[PanTilt view]



arp Video

■ LCD captures a wide view of the entrance area



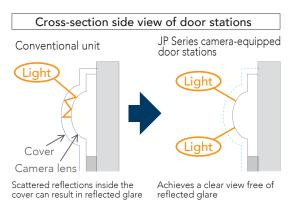


The JP Series' 170° horizontal angle and 100° vertical angle camera minimizes blind spots, ensuring a clear view of the door station area.



Coverless lenses on door stations reduce glare

High-durability lenses permit use even without a cover. This prevents glare from reflections of scattered light on the lens cover, and also reduces lens clouding from condensation.



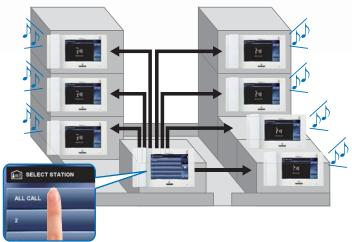
■ Door stations boasting an IK08 vandal-resistance rating

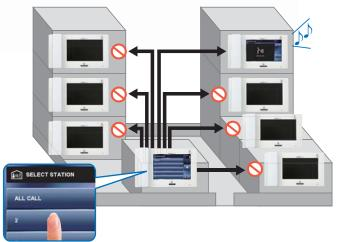


The JP Series' vandalresistant door stations have an impact-resistance rating of IK08.

*Vandal resistant video door stations: JP-DV, JP-DVF, JP-DVF-L Full functionality for a multitude







of basic communication needs





■ Flexible communication – all-in-one device

Hands-free (One Touch)

Simply touch the screen and easily communicate with visitors using the built-in microphone and speaker.



Handset

Need privacy? Just pick up the handset at any time during conversation. It is perfect for high-noise areas!



Features for the visually and hearing Impaired

Visual and Audio guides using select door stations

Simple audio and visual indicators help impaired visitors use the system. Cues guide visitors through call placement, communication, and access.

Call in progress.

Please speak now.

Door open.

Audio guide

Visual guide

T-Coil connection for hearing aids



The JP Series master station is equipped with T-coil support for T-coil-compatible hearing aids.

■ Audio monitoring of other master stations

Master stations can be set to monitor audio from other master stations. Quickly check in on family members.





Available in9 languages

Choose from English, German, French, Italian, Spanish, Dutch, Norwegian, Traditional Chinese, or Simplified Chinese.

Security



Automatically record visitors who come to your door



[Built-in memory]

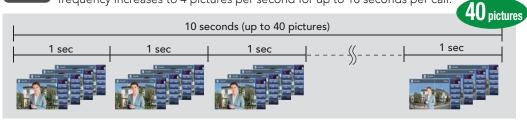
After a call is placed, the JP Series records 6 pictures per call to internal memory.





[SD card]

If an SD / SDHC card (not included) is set as the primary storage location, recording frequency increases to 4 pictures per second for up to 10 seconds per call.





■ See images clearly day and night

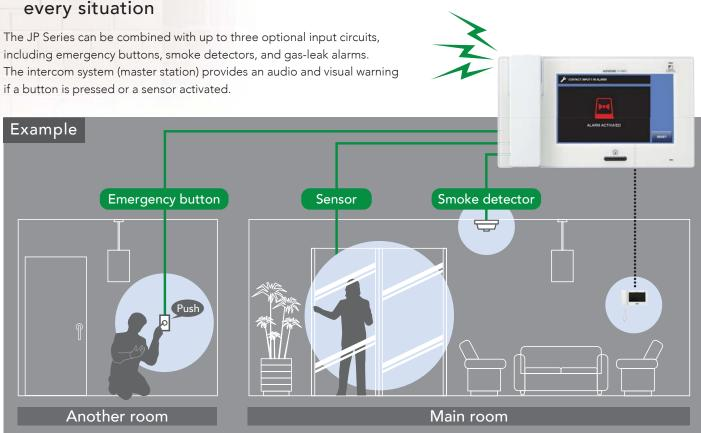
The JP Series is equipped with an advanced light adjustment feature to compensate for varying light levels. If a picture is too dark, use the ADJUST feature to increase brightness at the door station.





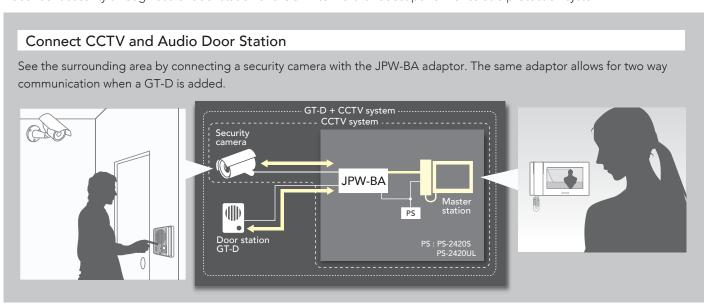
Features

■ Integrate with emergency buttons and sensors for heightened security in every situation



■ Add surveillance cameras for additional video viewing

Installing cameras makes it possible to view entranceways, garages, gates, and other outside areas on the intercom monitor. Redundant security through use of door station and CCTV can further boost performance as a protection system.



Flexible wiring to accommodate a

The units wire using CAT-5e/6 cable, allowing for easy installation into new or retrofit projects.

using today's most readily available and dependable wiring method.





: Master station



: Sub master station

PS24 : PS-2420S, PS-2420UL

: CAT-5e/6 (non-shielded)

: PE cable (2-conductor)

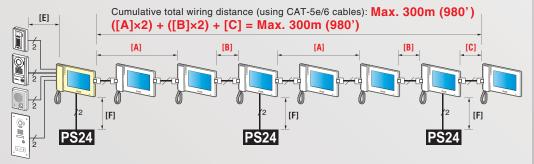
Wiring distance between each device

	CAT-5e/6 (24AWG)	Wire diameter (PE cable)				
		Ø0.65 mm (22 AWG)	Ø0.8 mm (20 AWG)	Ø1.0 mm (18 AWG)	Ø1.2 mm (16 AWG)	Notes
[A]	30m (98')					When 3 room stations are powered by a single power supply
[B]	200m (650')	-				
[C]	50m (165')	-				When 2 room stations are powered by a single power supply
[D]	50m (165')	-				
[E]	-	50m (165')	100m (330')	100m (330')	100m (330')	
[F]	1	5m (16')	5m (16')	10m (33')	10m (33')	
[G]	-	5m (16')	10m (33')	10m (33')	10m (33')	
[H]	-	100m (330')	150m (490')	200m (650')	200m (650')	
[1]	ı	50m (165')	75m (245')	100m (330')	100m (330')	



Station-to-Station (Daisy-chain) Wiring

Directly connect a master station to a sub master station. This wiring style is perfect for projects where maximum distance is a concern.

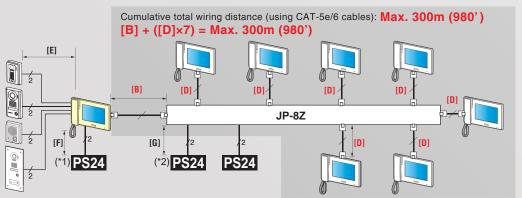


- [C]: A single power supply can power up to 1 master and 2 sub master stations, or 3 sub master stations.
- The wiring distance varies depending on the number of powered room stations.

 See "Wiring distance between each device" above for the maximum distance between each device.

Centralized (Home-run) Wiring

Connect master stations to a central wiring adaptor to simplify wiring over a widespread project.

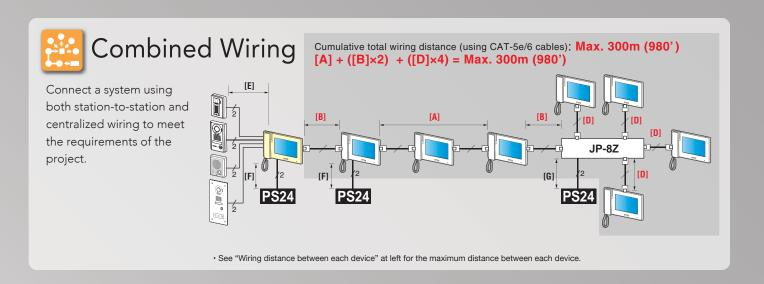


(*1): The master station requires a power supply.

(*2): Up to 4 sub master stations can be powered with one power supply. Use two power supplies for 5 - 7 sub master stations.

See "Wiring distance between each device" above for the maximum distance between each device.

broad range of applications



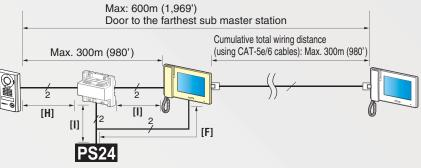
Long distance wiring and CCTV integration

With various wiring methods, family and property can remain secure even over long distances. Integrating CCTV cameras provides the consumer additional surveillance around the home or office.

Drastically extend the maximum distance between door and master stations.

Double the wiring distance between the door and master stations by using the JPW-BA adaptor. When used, the maximum distance can reach an amazing 600m!

Extending the distance between door and master stations

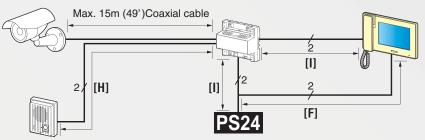


• See "Wiring distance between each device" at left for the maximum distance between each device.

Connect CCTV and Audio Door Station

See the surrounding area by connecting a security camera using the JPW-BA adaptor. The same adaptor allows for two way communication when a GT-D is added.

Connecting CCTV and audio door station (GT-D)



· See "Wiring distance between each device" at left for the maximum distance between each device.

Master station





JP-4MED Hands-free color video intercom master station

Sub master station





JP-4HD Hands-free color video intercom sub master station



Add appropriate power supply

Video door station



JP-DA PanTilt & Zoom video door station, surface mount



JP-DV PanTilt & Zoom vandal-resistant video door station, surface mount



JP-DVF PanTilt & Zoom vandal-resistant video door station, flush mount



JP-DVF-L PanTilt & Zoom vandal-resistant video door station, flush mount (Guidance-enabled type)

Door station



GT-D

Audio only door station

Adaptor



JPW-BA Long distance adaptor

Other



JP-8Z Distribution adaptor



RY-3DL Multiple door release adaptor

Power supply



PS-2420S, PS-2420UL 24V DC Power supply



IER-2 Call extension speaker

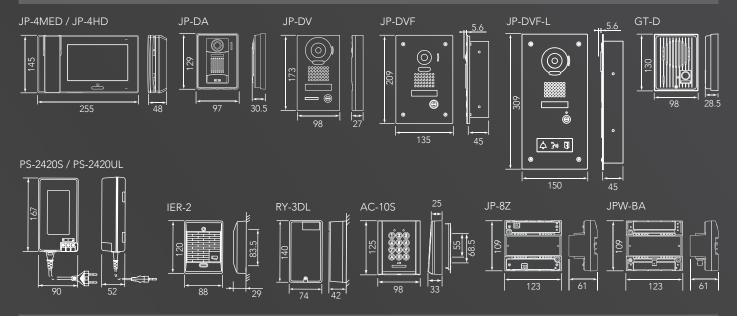


AC-10S Access control keypad, surface mount

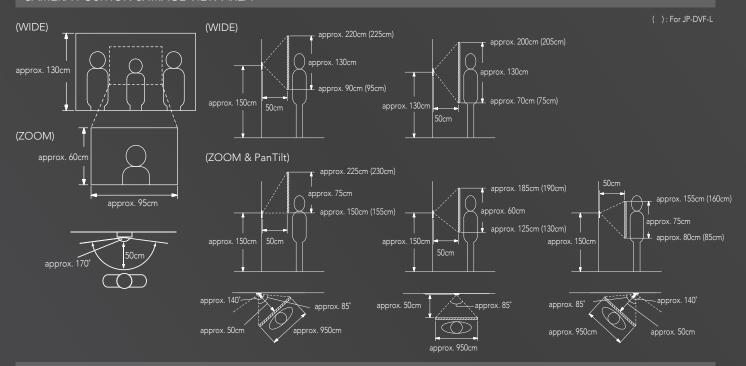


JP-DV + AC-10S

UNIT DIMENSIONS (mm)



CAMERA POSITION & IMAGE VIEW AREA



SPECIFICATIONS

Inside stations (JP-4MED /JP-4HD)

Power supply	DC 24V	
Current consumption	JP-4MED:340mA / JP-4HD:200mA	
Communication	Handset:Simultaneous communication	
Communication	Hands-free:Auto-voice actuation	
Ambient temperature	0 - 40°C	
Monitor	7 inch color LCD	
Mounting	Wall-mount	
Back box	3-gang box	
Material	Flame resistant ABS resin	
Color	White	
Weight	JP-4MED:Approx. 790g / JP-4HD:Approx. 780g	

Door stations (JP-DA/JP-DV/JP-DVF/JP-DVF-L)

Operating temperature	-10 - 60°C	
	JP-DA:Approx. 170g	
	JP-DV:Approx. 650g	
Weight	JP-DVF:Approx. 570g	
Weight	Flush mount back box:Approx. 450g	
	JP-DVF-L:Approx. 980g	
	Flush mount back box:Approx. 670g	

JPW-BA

Power supply	DC 24V
Current consumption	90mA
Operating temperature	0 - 40°C
Mounting	DIN rail
Weight	Approx. 200g

JP-8Z

Power supply	DC 24V
Operating temperature	0 - 40°C
Mounting	DIN rail
Weight	Approx. 210g



Distributed by:



Deming Medal ISO



JQA-0291 AIPHONE CO., LTD.



ISO 14001 Certified
JQA-EM0453
Headquarters section
Toyota Factory
Taiho Site
AIPHONE CO., LTD.

AIPHONE PTY LTD

Unite 11A, 2 Eden Park Drive Macquarie Park, NSW 2113 Australia

Tel.: 02-8036-4507

URL: http://www.aiphonepty.com.au/

Printed in Japan (AU) MA57045AJZ